


<section-header>

EDAWN 2023

<section-header><section-header>

LOCAL ECONOMY






<section-header><section-header>

LOCAL ECONOMY

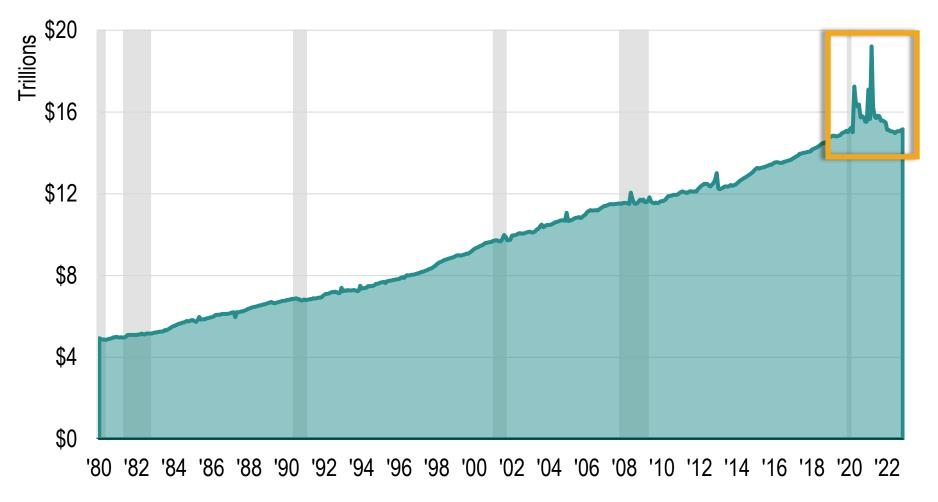






Real Disposable Personal Income

United States



ECONOMIC OUTLOOK CHALLENGES AND OPPORTUNITIES

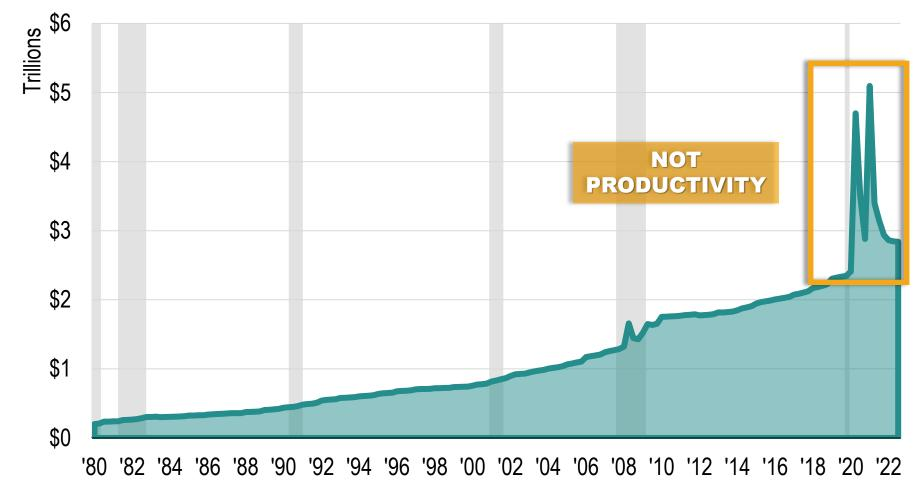
EDAWN 2023

Source: U.S. Bureau of Economic Analysis

APPLIED ANALYSIS

Federal Government Transfers

United States

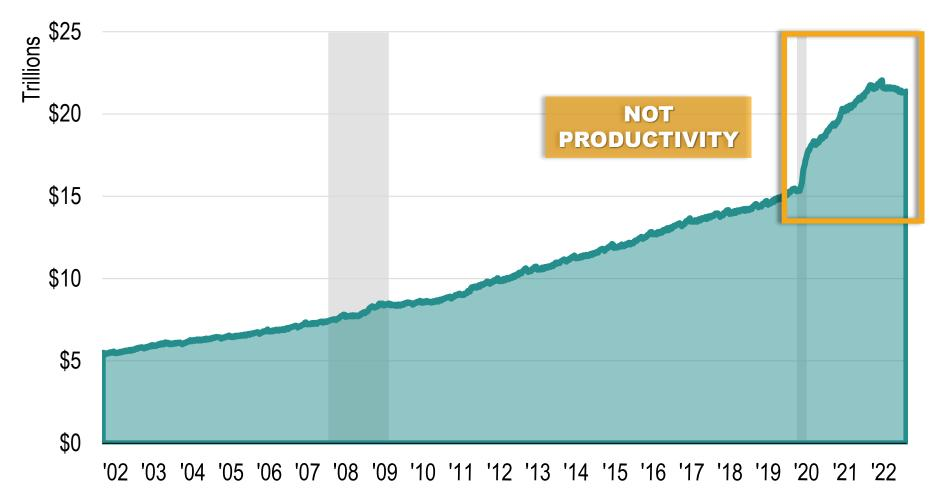


EDAWN 2023

Source: U.S. Bureau of Economic Analysis

M2 Money Supply

United States



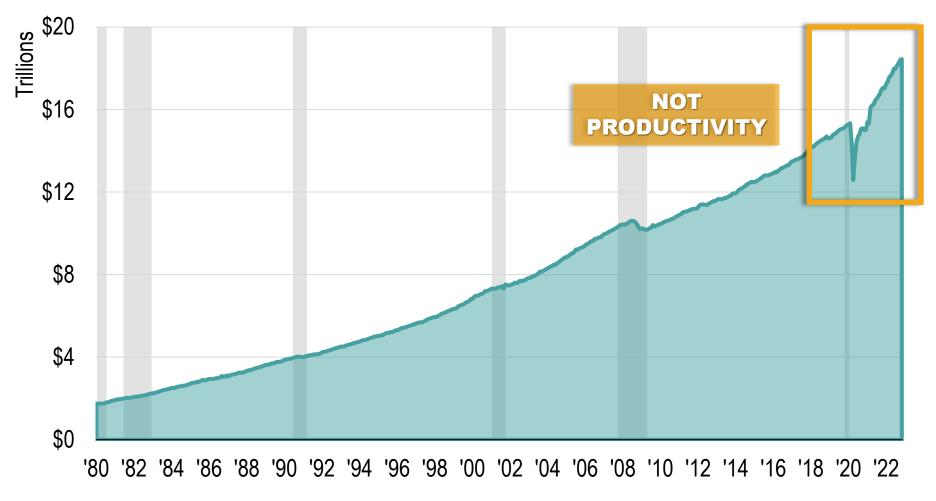
EDAWN 2023

Source: Board of Governors of the Federal Reserve System



Personal Outlays

United States

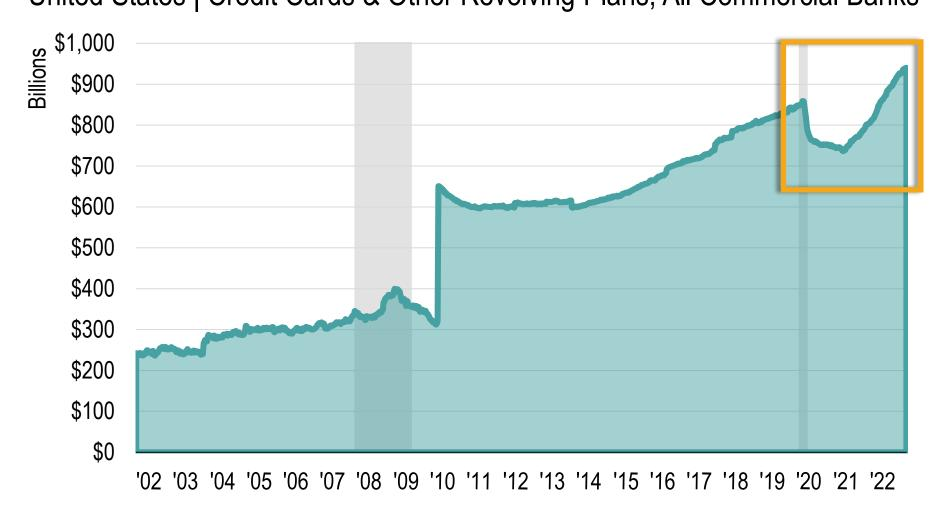


EDAWN 2023

Source: U.S. Bureau of Economic Analysis

Consumer Loans

United States | Credit Cards & Other Revolving Plans, All Commercial Banks



EDAWN 2023

Source: Board of Governors of the Federal Reserve System



Personal Saving Rate

United States



ECONOMIC OUTLOOK CHALLENGES AND OPPORTUNITIES

EDAWN 2023

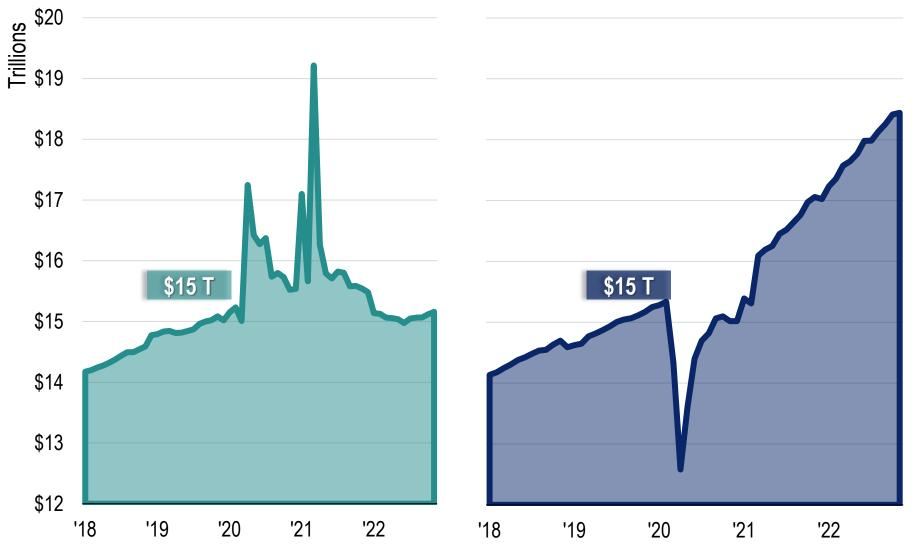
Source: U.S. Bureau of Economic Analysis



Disposable Income

Personal Outlays

EDAWN 2023



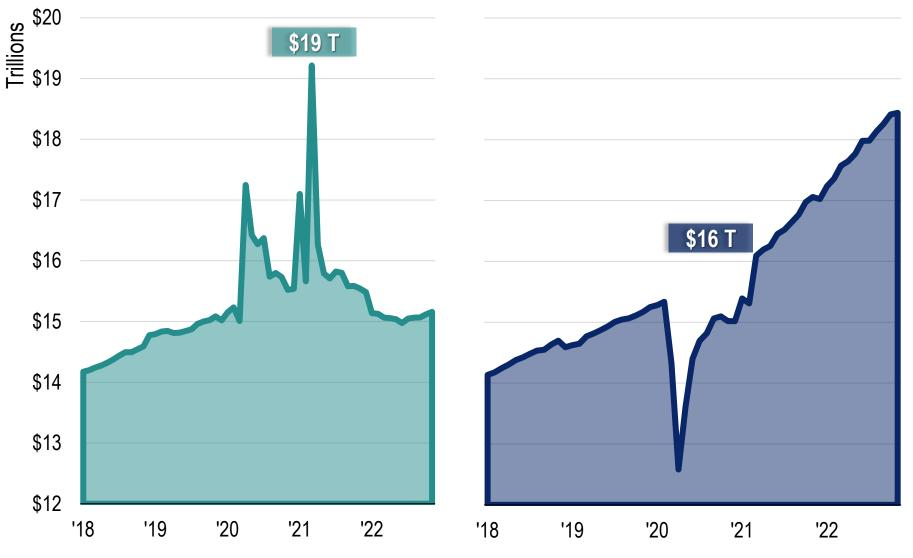
Source: U.S. Bureau of Economic Analysis

APPLIED ANALYSIS

Disposable Income

Personal Outlays

EDAWN 2023



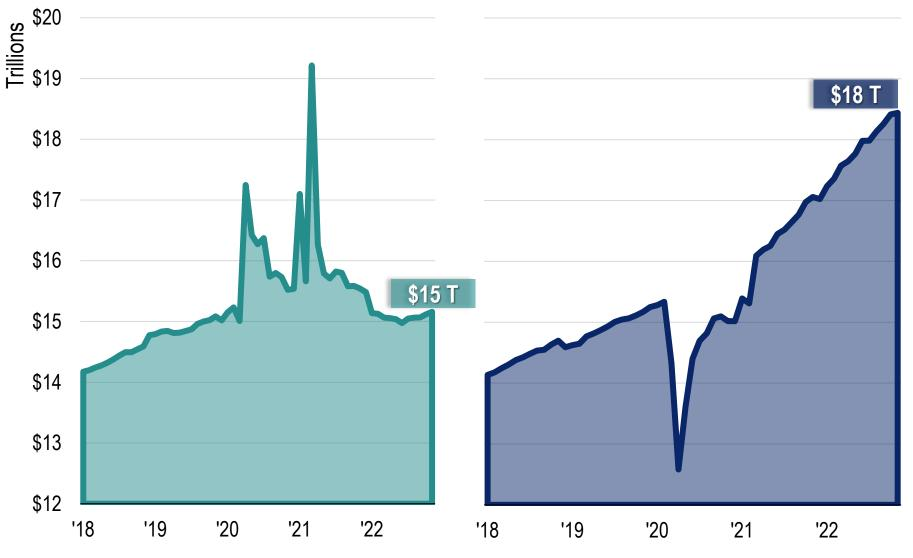
Source: U.S. Bureau of Economic Analysis



Disposable Income

Personal Outlays

EDAWN 2023

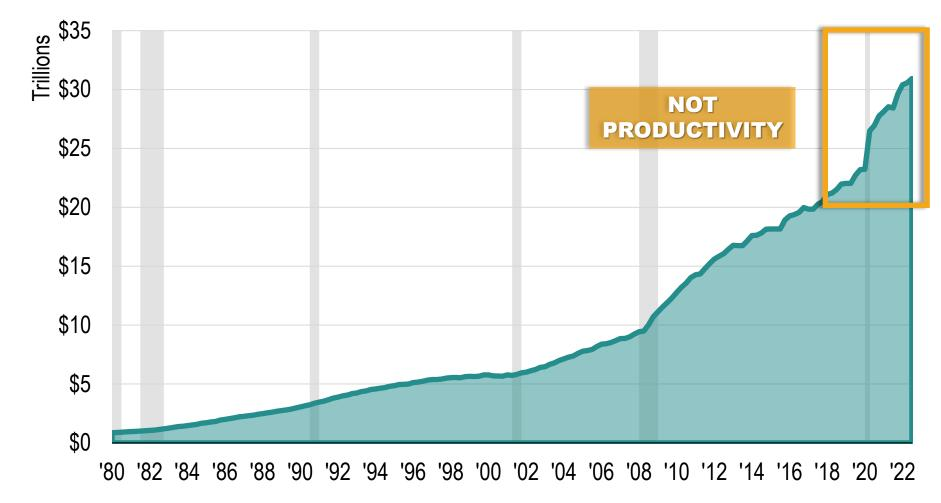


Source: U.S. Bureau of Economic Analysis

APPLIED ANALYSIS

Federal Debt

United States | Total Public Debt



EDAWN 2023

Source: U.S. Department of the Treasury

US HITS DEBT CEILING, PROMPTING TREASURY TO TAKE EXTRAORDINARY MEASURES

"The US hit the debt ceiling set by Congress on Thursday, forcing the Treasury Department to start taking extraordinary measures to keep the government paying its bills and escalating pressure on Capitol Hill to avoid a catastrophic default."

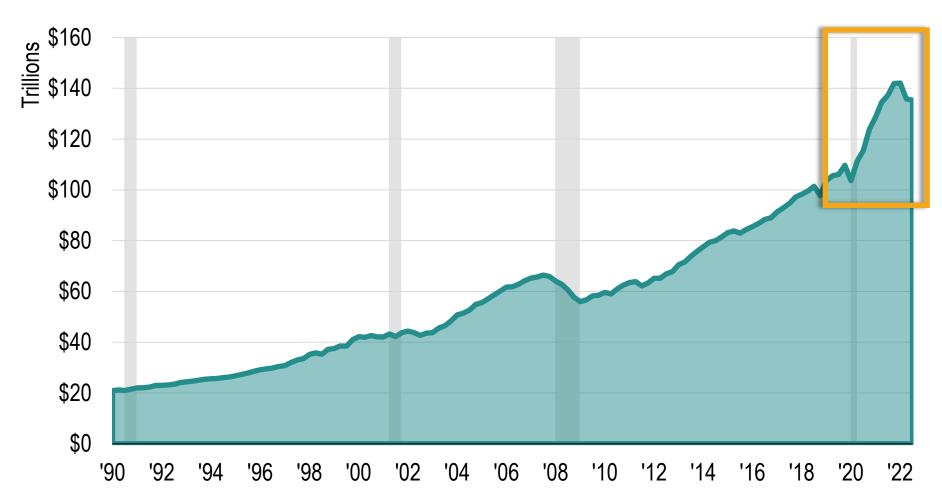
Source: CNN, January 19, 20.





Household Net Worth

United States



ECONOMIC OUTLOOK CHALLENGES AND OPPORTUNITIES

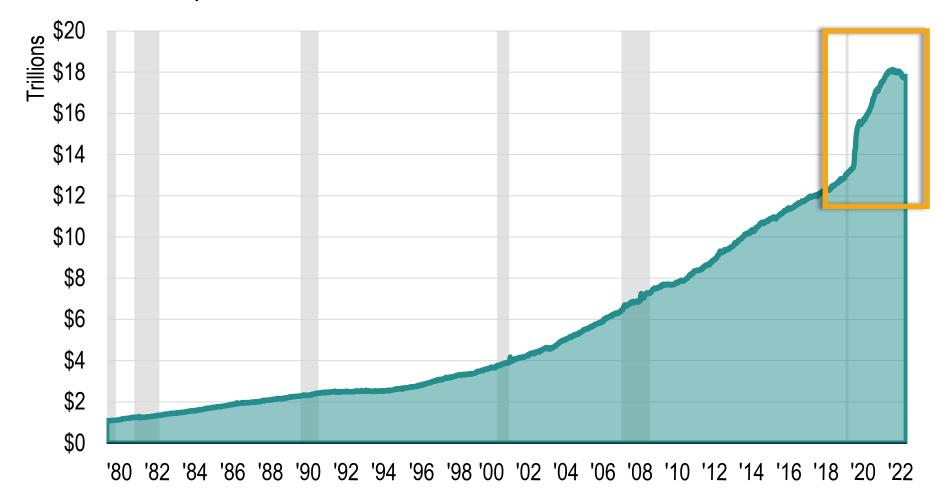
EDAWN 2023

Source: Board of Governors of the Federal Reserve System

APPLIED ANALYSIS

Bank Deposits

United States | All Commercial Banks

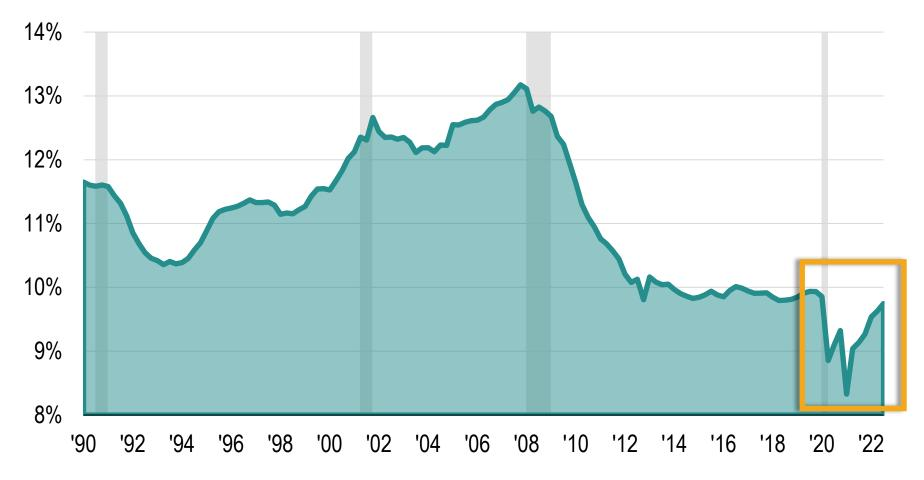


EDAWN 2023

Source: Board of Governors of the Federal Reserve System

Household Debt Service Payments

United States | As a Percent of Disposable Personal Income



ECONOMIC OUTLOOK CHALLENGES AND OPPORTUNITIES

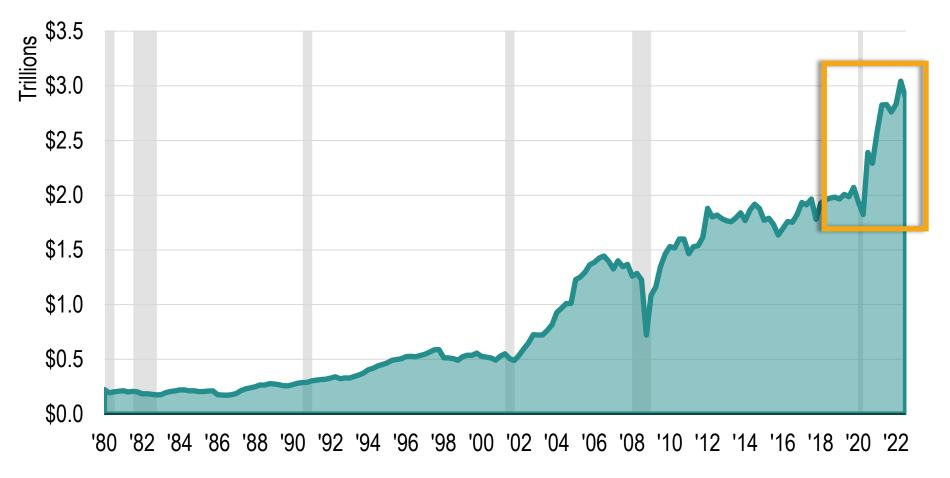
EDAWN 2023

Source: Board of Governors of the Federal Reserve System

APPLIED ANALYSIS

Corporate Profits After Tax

United States



ECONOMIC OUTLOOK CHALLENGES AND OPPORTUNITIES

EDAWN 2023

Source: U.S. Bureau of Economic Analysis.

APPLIED ANALYSIS

THE ECONOMY STRUGGLING TO FIND ITS BALANCE

STREET CONTRACTOR CONTRACTOR

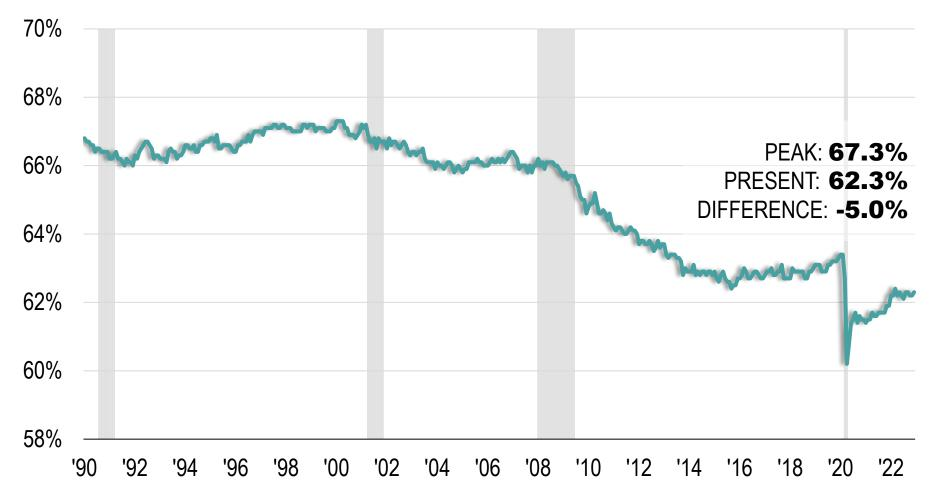


wwwww



Labor Force Participation

United States



ECONOMIC OUTLOOK CHALLENGES AND OPPORTUNITIES

EDAWN 2023

Source: U.S. Bureau of Labor Statistics



Share of Retired Population

United States

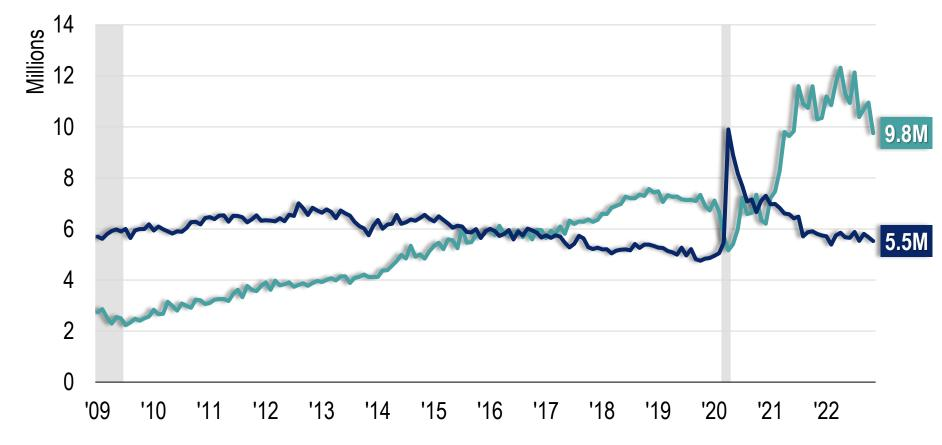
PPLIED ANALYSIS



Openings vs. Seeking Employment

United States

- Job Openings - Want a Job Now



ECONOMIC OUTLOOK CHALLENGES AND OPPORTUNITIES

EDAWN 2023

Source: U.S. Bureau of Labor Statistics

IED

ANALYSIS



TOP REASONS TO MAKE A MOVE





39%

Looking for Advancement Opportunities

34%

Seeking Career Change After Burnout

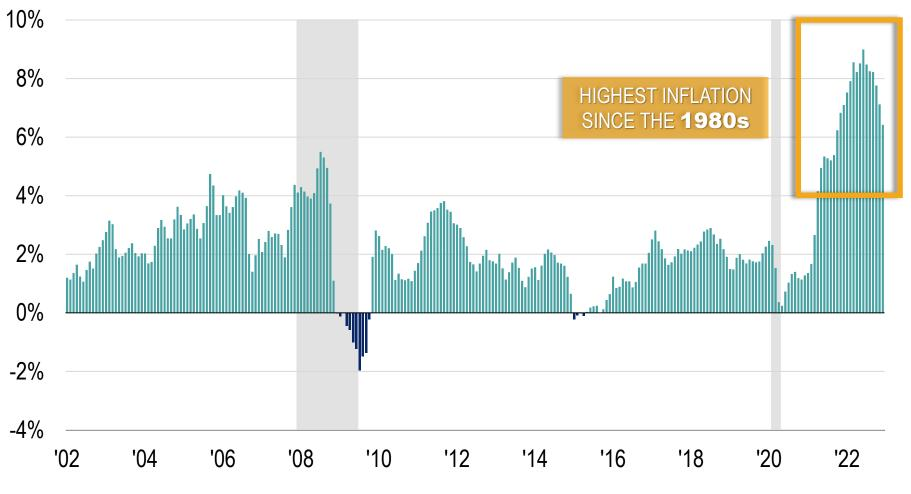
Source: Robert Half Talent Solutions





Consumer Price Index Growth

United States | All Urban Consumers, All Items City Average



ECONOMIC OUTLOOK CHALLENGES AND OPPORTUNITIES

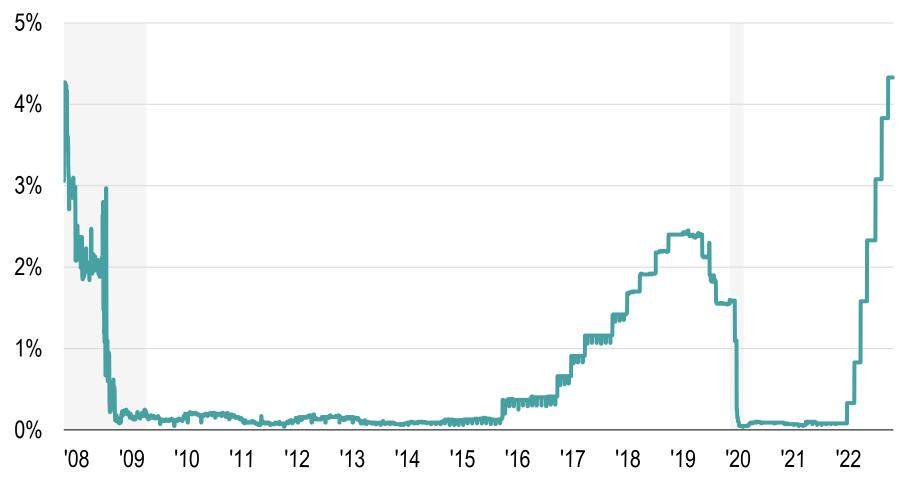
EDAWN 2023

Source: U.S. Bureau of Labor Statistics. Note: Year-over-year growth.

APPLIED ANALYSIS

Federal Funds Effective Rate

United States | Daily



ECONOMIC OUTLOOK CHALLENGES AND OPPORTUNITIES

EDAWN 2023

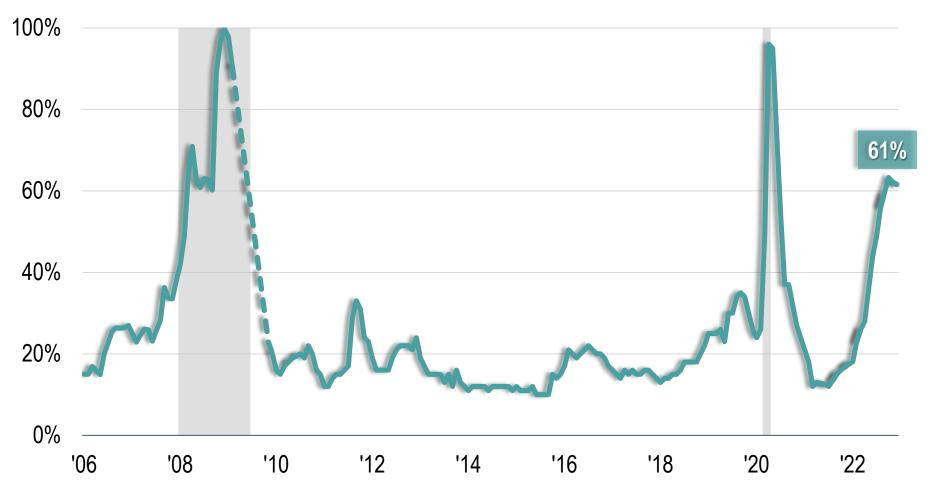
Source: Board of Governors of the Federal Reserve System



Probability of U.S. Recession

In Next 12 Months Including Today

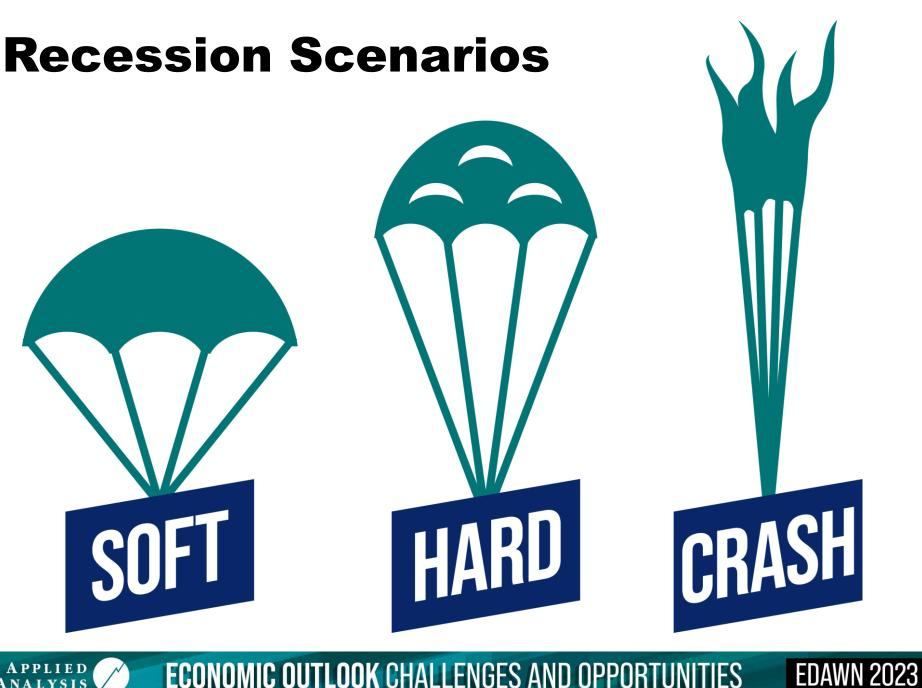
APPLIED ANALYSIS



Source: Wall Street Journal Economic Forecasting Survey. Note: Dashed lines indicate areas where question was not asked or data was unavailable, in which case a trend line was created.

ECONOMIC OUTLOOK CHALLENGES AND OPPORTUNITIES

EDAWN 2023



ECONOMIC OUTLOOK CHALLENGES AND OPPORTUNITIES

ANALYSI

NATIONAL Economy

LOCAL ECONOMY





Economic Snapshot

Northern Nevada

ANALYSI

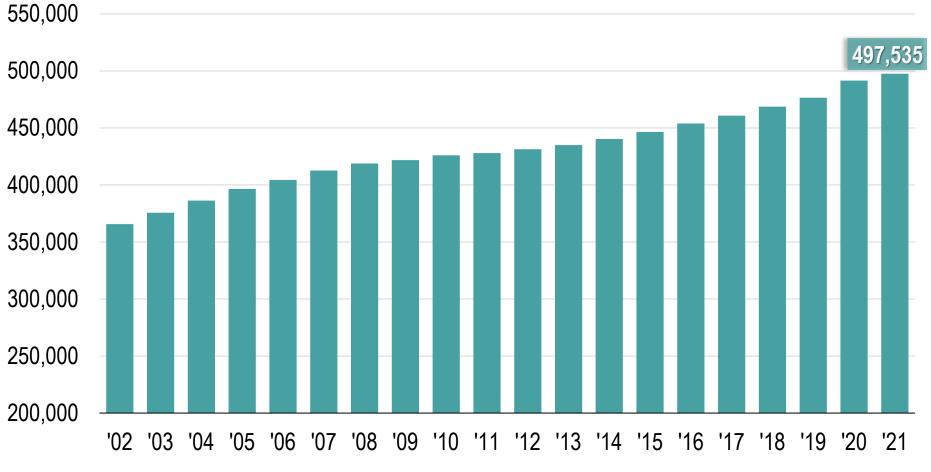
Indicator	Current Period		Prior Year		Annual Growth	
Population	2021	497,535	2020	491,494	6,041	1.2%
Employment	Nov '22	262,400	Nov '21	254,300	8,100	3.2%
Unemployment Rate	Nov '22	3.5%	Nov '21	2.6%	N/A	0.9 pts. 🔺
Average Weekly Wages (Private)	Nov '22	\$1,036	Nov '21	\$944	\$92	9.7%
House Price Index (All Transactions)	Q3 '22	378.6	Q3 '21	340.6	38.0	11.1%
Visitor Volume (12 Months)	Nov '22	3.85M	Nov '21	3.67M	0.18M	4.9%
RNO Airport Passengers (12 Months)	Nov '22	4.30M	Nov '21	3.45M	0.85M	25.2%
Gross Gaming Revenue (12 Months)	Nov '22	\$1.04B	Nov '21	\$986.8M	\$0.53B	5.1%
Taxable Retail Sales (12 Months)	Oct '22	\$12.38B	Oct '21	\$11.78B	\$0.60B	5.1%

ECONOMIC OUTLOOK CHALLENGES AND OPPORTUNITIES

EDAWN 2023

Population

Reno-Sparks Metro Area



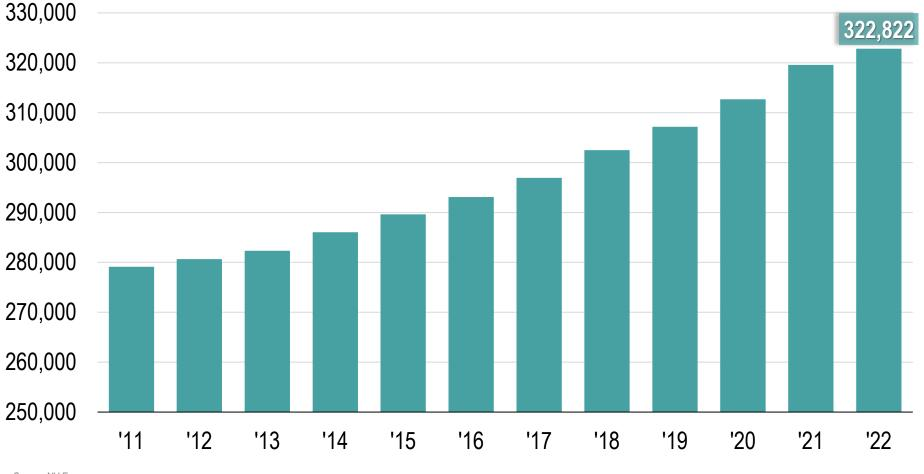
Source: U.S. Bureau of Economic Analysis

APPLIED ANALYSIS **ECONOMIC OUTLOOK CHALLENGES AND OPPORTUNITIES**

EDAWN 2023

Electric Meter Connections

Northern Nevada



ECONOMIC OUTLOOK CHALLENGES AND OPPORTUNITIES

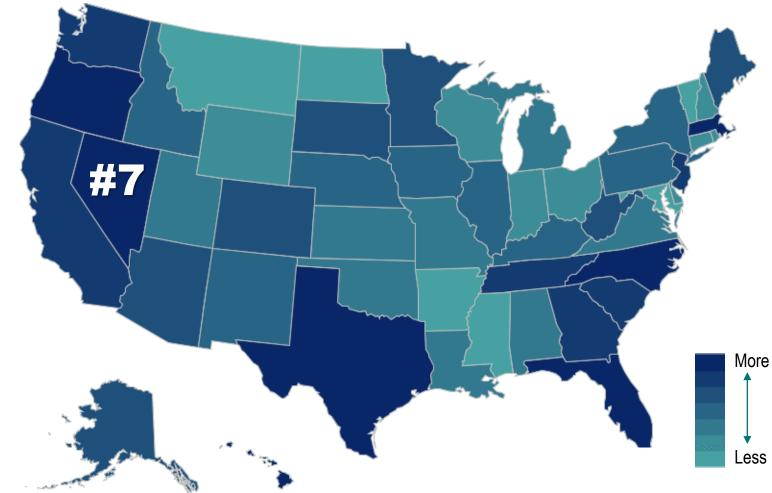
EDAWN 2023

Source: NV Energy

APPLIED ANALYSIS

Employment Growth by State

2021 vs. 2022



ECONOMIC OUTLOOK CHALLENGES AND OPPORTUNITIES

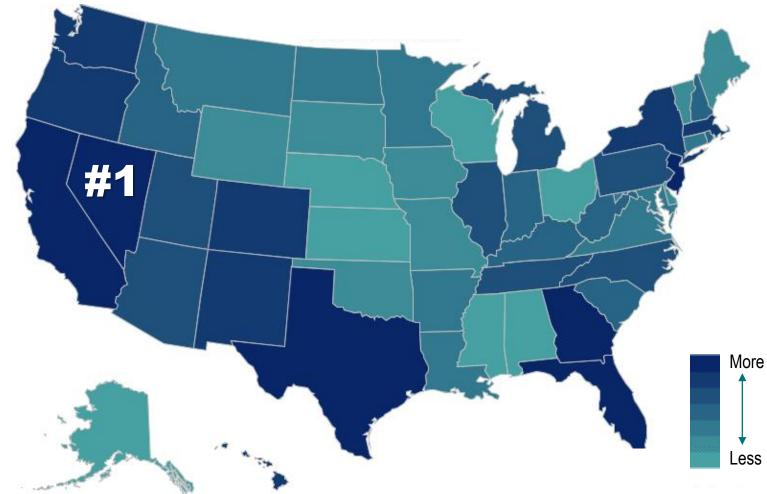
EDAWN 2023

Source: Bureau of Labor Statistics. Note: Growth for November 2022 vs. November 2021.



Employment Growth by State

2021 vs. 2022



Source: Bureau of Labor Statistics. Note: Growth for the trailing 12-months ending November.

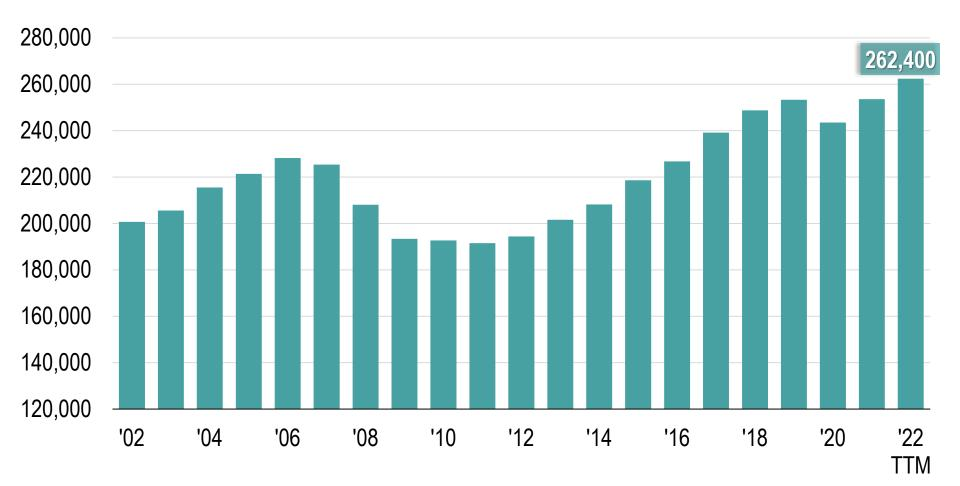


ECONOMIC OUTLOOK CHALLENGES AND OPPORTUNITIES

EDAWN 2023

Employment

Reno-Sparks Metro Area



ECONOMIC OUTLOOK CHALLENGES AND OPPORTUNITIES

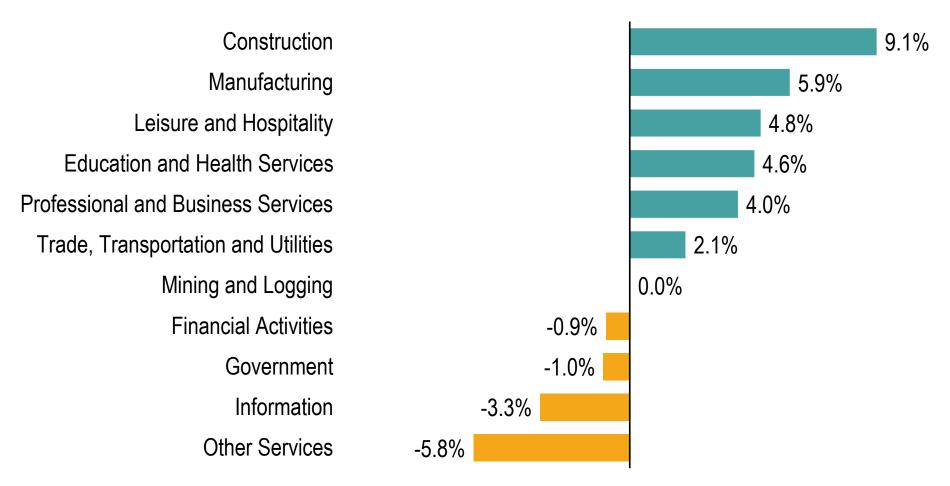
EDAWN 2023

Source: Bureau of Labor Statistics



Employment % Growth by Sector

Reno-Sparks Metro Area | Last 12 Months



Source: Bureau of Labor Statistics



ECONOMIC OUTLOOK CHALLENGES AND OPPORTUNITII

EDAWN 2023

10 YEARS AGO

TODAY

\$13,043 TAXABLE RETAIL SALES PER PERSON

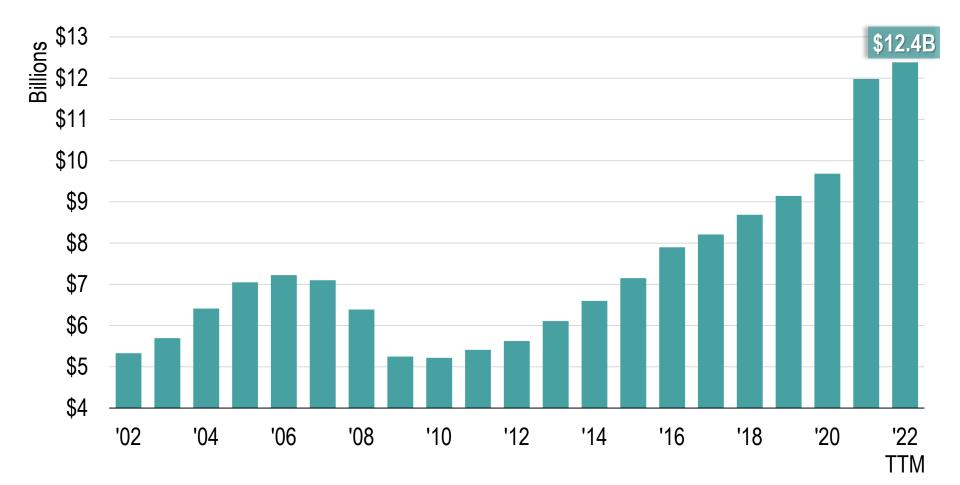
\$24,891 TAXABLE RETAIL SALES PER PERSON





Taxable Retail Sales

Washoe County



ECONOMIC OUTLOOK CHALLENGES AND OPPORTUNITIES

EDAWN 2023

Source: Nevada Department of Taxation



RETIREES, YOUNGER RESIDENTS FLOOD RENO HOUSING MARKET, PUSH PRICES TO RECORD HIGH

"It would be very hard to be a single-income earner' and own a home at the median price in Reno currently, said Larmore. 'We were seeing a lot of investment purchasing, a lot of cash by people moving here from outside of the area.'"

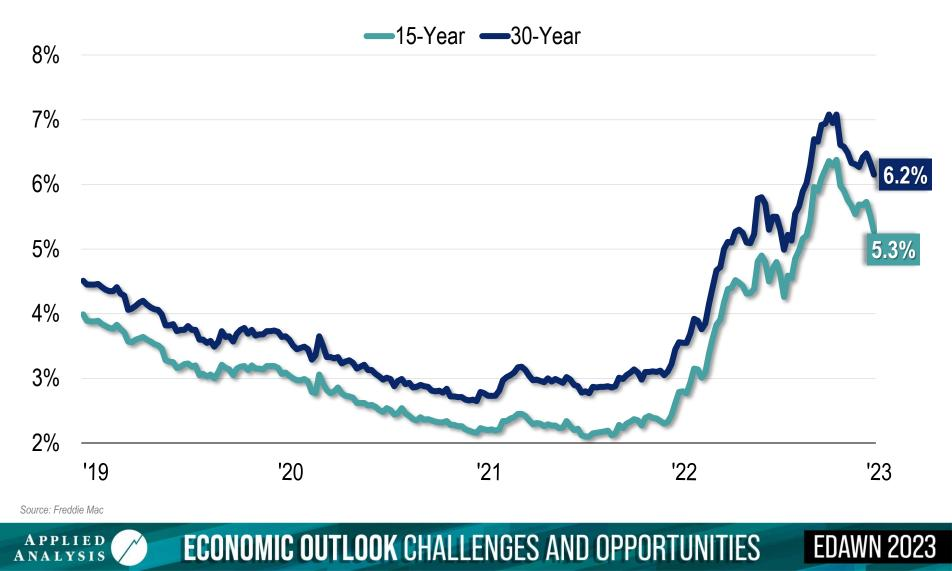
Source: KNPR News 88.9, April 5, 2





Mortgage Interest Rates

Fixed Rate



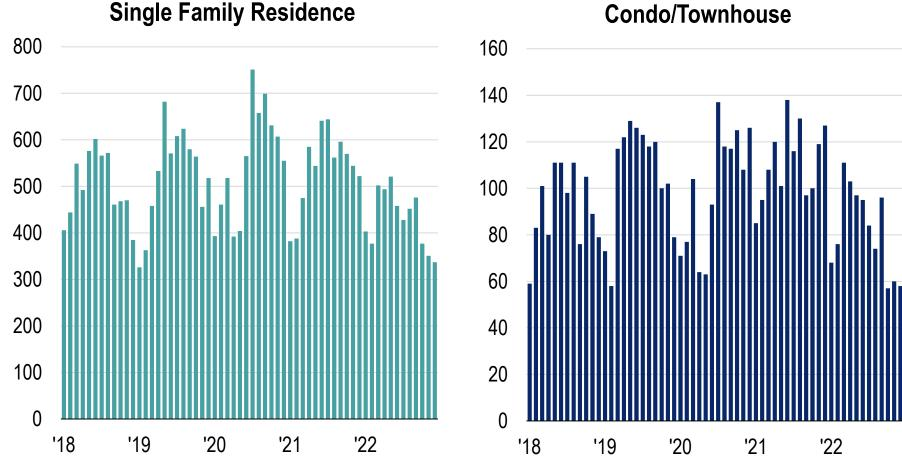
BUYING POWER DECREASED BY 310/6 IN THE LAST 12 MONTHS





Resale Home Closings

Reno-Sparks



Condo/Townhouse

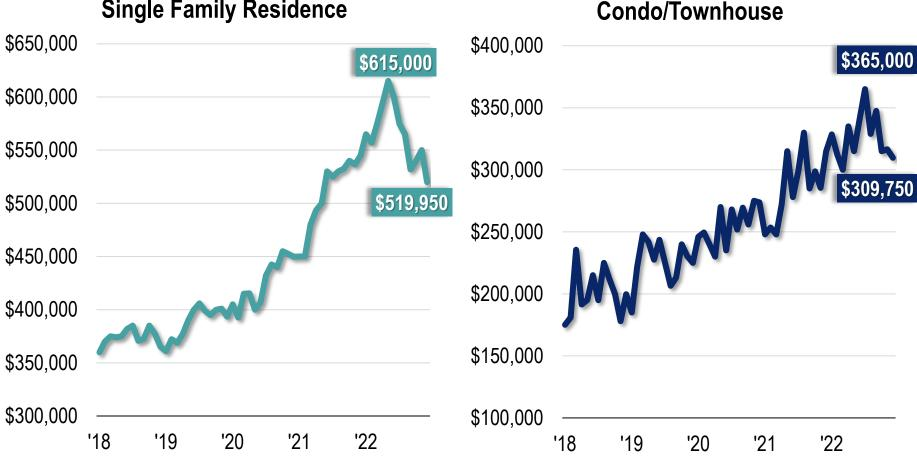
EDAWN 2023

Source: Reno-Sparks Association of Realtors

PPLIED ANALYSIS

Resale Median Sales Price

Reno-Sparks



Single Family Residence

Source: Reno-Sparks Association of Realtors

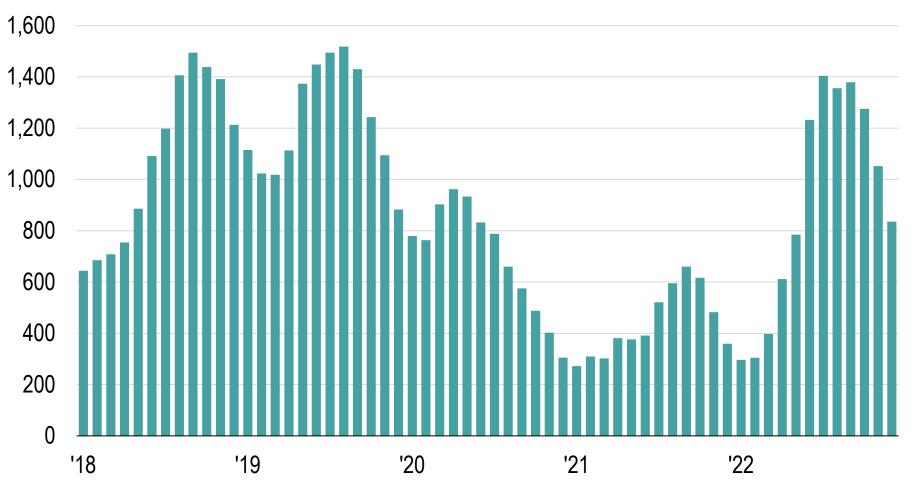


ECONOMIC OUTLOOK CHALLENGES AND OPPORTUNITIES

EDAWN 2023

Active Inventory

Reno-Sparks | Single Family Residential



Source: Reno-Sparks Association of Realtors

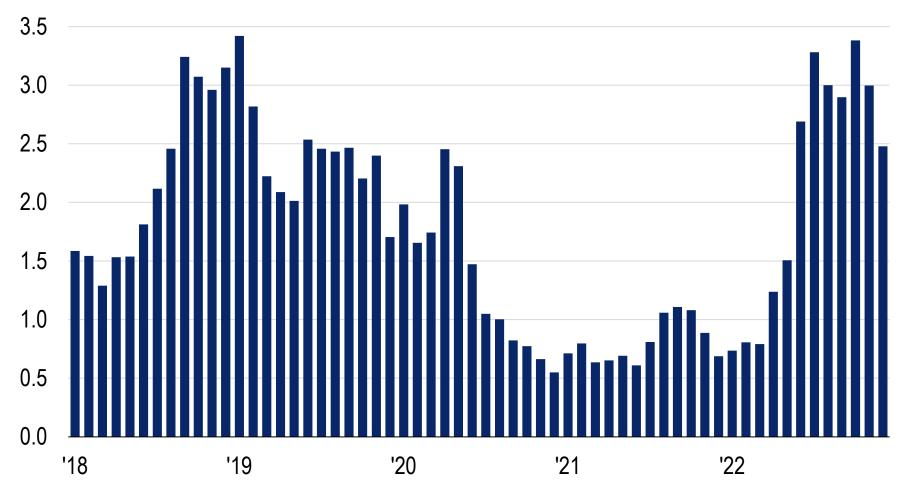
APPLIED ANALYSIS ECONOMIC OUTLOOK CHALLENGES AND OPPORTU

EDAWN 2023

TIES

Effective Inventory (in Months)

Reno-Sparks | Single Family Residential



EDAWN 2023

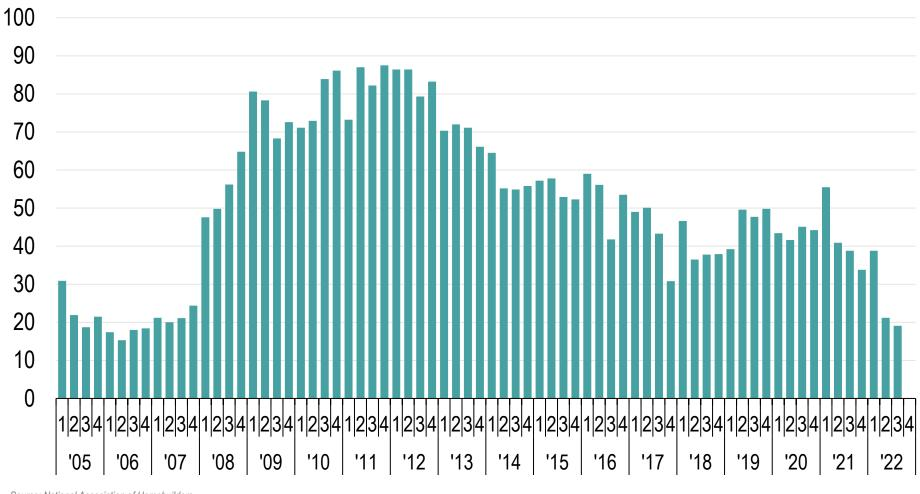
TIES

Source: Reno-Sparks Association of Realtors

ANALYSIS

Housing Opportunity Index

Reno-Sparks Metro Area



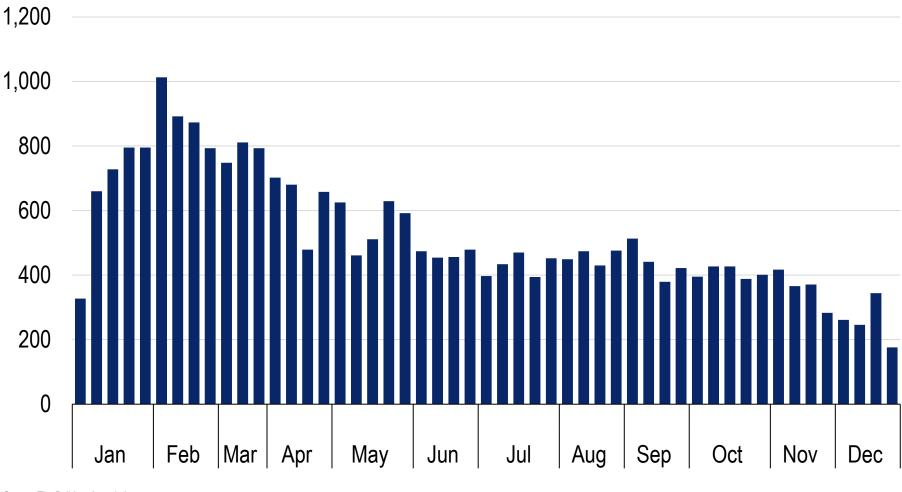
Source: National Association of Homebuilders

APPLIED ANALYSIS ECONOMIC OUTLOOK CHALLENGES AND OPPORTUNI

EDAWN 2023

New Home Traffic by Week

Northern Nevada | 2022



ECONOMIC OUTLOOK CHALLENGES AND OPPOR

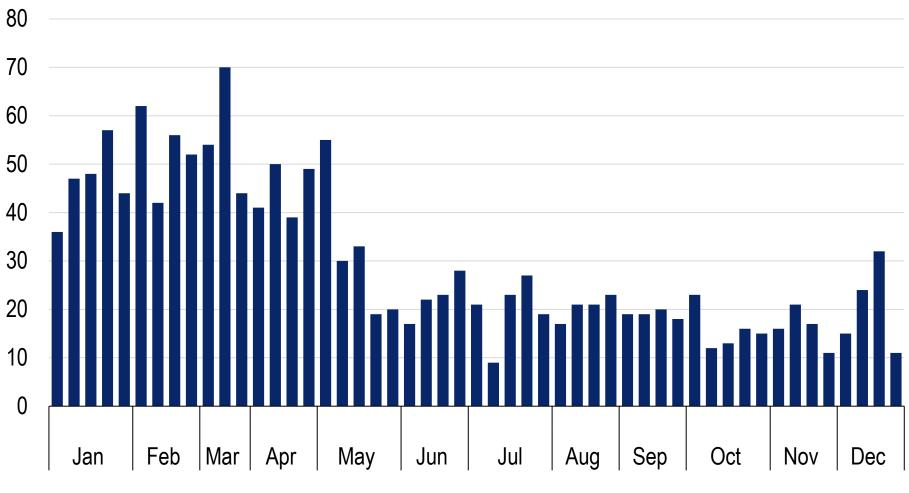
EDAWN 2023

Source: The Builders Association



New Home Sales by Week

Northern Nevada | 2022



ECONOMIC OUTLOOK CHALLENGES AND OPPOR

EDAWN 2023

Source: The Builders Association



Apartment Vacancy Rate

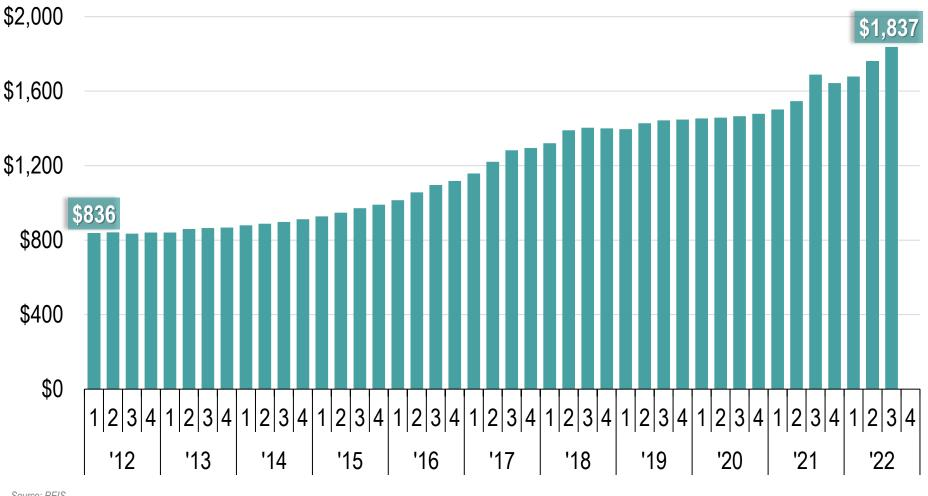
Reno-Sparks Area

ANALYSI



Apartment Asking Rent Per Unit

Reno-Sparks Area



ECONOMIC OUTLOOK CHALLENGES AND OPPORTUNITIES

EDAWN 2023

Source: REIS

ANALYSIS

\$10B+

TOTAL PROJECT COSTS IN THE DEVELOPMENT PIPELINE

Publicly Funded Project

「 「 「 」 し「

Privately Funded Project

Source: Third-party Media and Applied Analysis







Gigafactory Nevada



ACTUAL RESULTS TO DATE

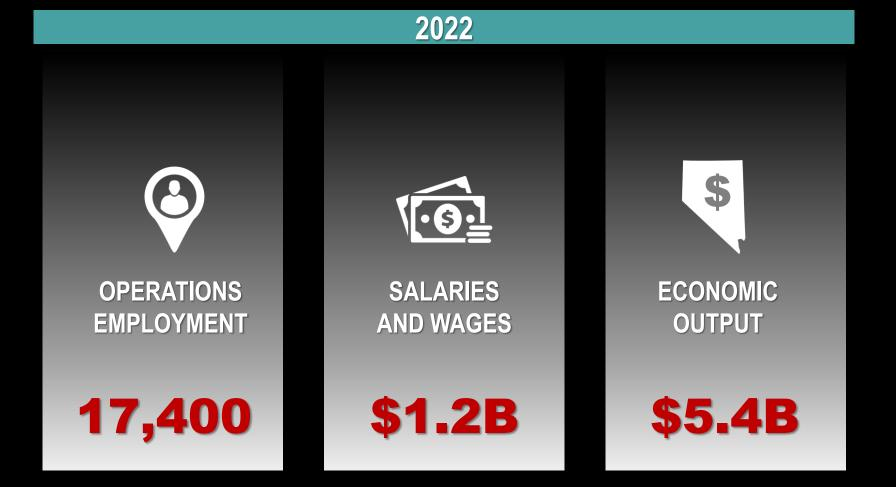
EDAWN 2023

ECONOMIC OUTLOOK CHALLENGES AND OPPORTUNITIES

APPLIED

ANALYSIS

Gigafactory Nevada



APPLIED ANALYSIS











THANK YOU



WWW.APPLIEDANALYSIS.COM